# **CDP SCORE REPORT - CLIMATE CHANGE 2021**



### **Tennant Company**


Region	North America	Ca
		S
Country	United States of America	p th
		p
Questionnaire	Capital goods	pi th ci re re a
		re
Activity Group	Electrical & electronic equipment	a

The CDP Score Report allows companies to understand their score and indicate which categories require attention to reach higher scoring levels. This enables companies to progress toward environmental stewardship through benchmarking and comparison with peers, in order to continuously improve their climate governance. Investors will additionally receive a copy of the CDP Score Report upon request. For further feedback please contact your account manager or your key CDP contact.





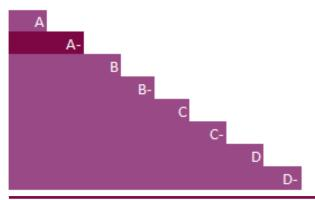




Electrical & electronic equipment

Global Average

### UNDERSTANDING YOUR SCORE REPORT



Tennant Company received an A- which is in the Leadership band. This is higher than the North America regional average of C, and higher than the Electrical & electronic equipment sector average of B-.

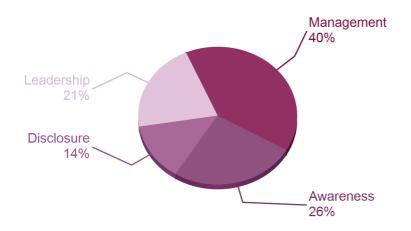
**North America** 

Leadership (A/A-): Implementing current best practices Management (B/B-): Taking coordinated action on climate issues Awareness (C/C-): Knowledge of impacts on, and of, climate issues Disclosure (D/D-): Transparent about climate issues

### **ACTIVITY GROUP PERFORMANCE**

**Electrical & electronic equipment** 

Your company is among 21% of companies that reached Leadership level in your Activity Group



A sample of A-list companies from your Activity Group:

Daikin Industries, Ltd.

Fuji Electric Co., Ltd.

Furukawa Electric Co., Ltd.

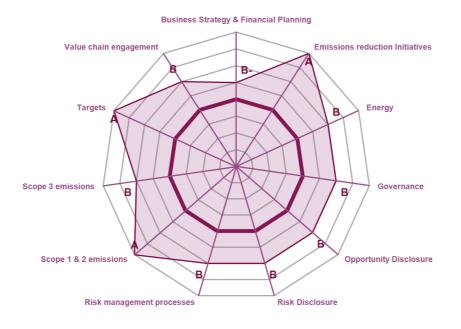
HP Inc.

Intel Corporation

# **CDP SCORE REPORT - CLIMATE CHANGE 2021**

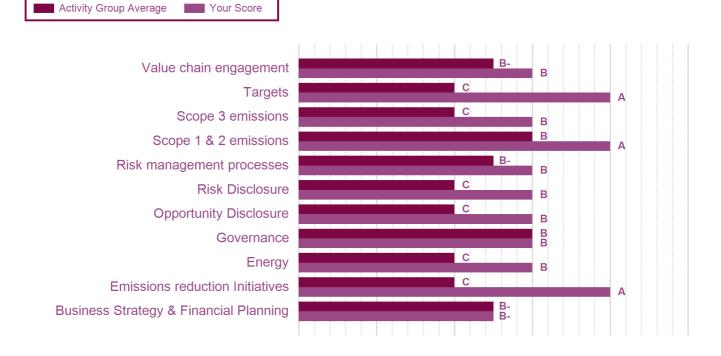


# **CATEGORY SCORES**



If a company scored C or below, they will not have been scored for management or leadership points (the dark purple line represents this). Please download the <u>'CDP Scoring Introduction'</u> for more information.

## CATEGORY SCORES BENCHMARKING



#### Scenario analysis Yes, quantitative

Each category score in the bar chart represents the progression within each scoring level. Some categories have not been included for category score breakdown as either not enough questions feed into these categories to give a representative score or they are not scored at Management and Leadership levels.

Scoring categories are groupings of questions by topic. They are sub-groups of the 2021 questionnaire modules and are consistent across all sectors. Weighting applied to each category varies across sectors to highlight the areas most important to environmental stewardship in specific sectors. To find out more about category weightings for each sector, please download the '<u>CDP Scoring</u> <u>Categories and Weighting</u>' documents.